# **Modeling the Mental Health Workforce in Washington State: Using State Licensing Data to Examine Provider Supply in Rural and Urban Areas**

by

Laura-Mae Baldwin, M.D., M.P.H. Miriam M. Fay, M.P.H. Eric H. Larson, Ph.D. Denise M. Lishner, M.S.W. Larry B. Mauksch, M.Ed. Wayne J. Katon, M.D. Edward Walker, M.D. L. Gary Hart, Ph.D.

# ECENTER FOR HEALTH WORKFORCE STUDIES



University of Washington



School of Medicine

Department of Family Medicine

#### ABOUT THE WORKFORCE CENTER

The WWAMI Center for Health Workforce Studies at the University of Washington Department of Family Medicine is one of five regional centers funded by the National Center for Health Workforce Information and Analysis (NCHWIA) of the federal Bureau of Health Professions (BHPr), Health Resources and Services Administration (HRSA). Major goals are to conduct high-quality health workforce research in collaboration with the BHPr and state agencies in Washington, Wyoming, Alaska, Montana, and Idaho (WWAMI); to provide methodological expertise to local, state, regional, and national policy makers; to build an accessible knowledge base on workforce methodology, issues, and findings; and to widely disseminate project results in easily understood and practical form to facilitate appropriate state and federal workforce policies.

The Center brings together researchers from medicine, nursing, dentistry, public health, the allied health professions, pharmacy, and social work to perform applied research on the distribution, supply, and requirements of health care providers, with emphasis on state workforce issues in underserved rural and urban areas of the WWAMI region. Workforce issues related to provider and patient diversity, provider clinical care and competence, and the cost and effectiveness of practice in the rapidly changing managed care environment are emphasized.

The WWAMI Rural Health and Health Workforce Research Center Working Paper Series is a means of distributing prepublication articles and other working papers to colleagues in the field. Your comments on these papers are welcome and should be addressed directly to the authors. Questions about the WWAMI Center for Health Workforce Studies should be addressed to:

L. Gary Hart, PhD, Director and Principal Investigator Susan Skillman, MS, Deputy Director Roger Rosenblatt, MD, MPH, Co-Investigator Laura-Mae Baldwin, MD, MPH, Co-Investigator Denise Lishner, MSW, Center Research Coordinator Eric Larson, PhD, Senior Researcher Heather Deacon, Program Coordinator University of Washington Department of Family Medicine Box 354982

Seattle, WA 98195-4982 Phone: (206) 685-6679 Fax: (206) 616-4768

E-mail: deac@fammed.washington.edu

Web Site: http://www.fammed.washington.edu/CHWS/

The WWAMI Center for Health Workforce Studies is supported by the Bureau of Health Professions' National Center for Health Workforce Analysis. Grant No. 5-U79-HP-00003-05; \$250,000; 100%.

#### **ABOUT THE AUTHORS**

- Laura-Mae Baldwin, MD, MPH, is an Associate Professor in the Department of Family Medicine, University of Washington School of Medicine.
- Miriam M. Fay, MPH, is the Program Manager for the University of Washington Center for Genomics and Public Health.
- Eric H. Larson, PhD, is Deputy Director at the WWAMI Rural Health Research Center, Department of Family Medicine, University of Washington School of Medicine.
- Denise M. Lishner, MSW, is Associate Director for Administration at the WWAMI Rural Health Research Center, University of Washington School of Medicine.
- Larry B. Mauksch, MEd, is a Clinical Associate Professor in the Department of Family Medicine, University of Washington School of Medicine.
- Wayne J. Katon, MD, is Professor and Vice Chairman in the Department of Psychiatry and Behavioral Sciences, University of Washington School of Medicine.
- Edward Walker, MD, is a Professor in the Department of Psychiatry and Behavioral Sciences University of Washington School of Medicine.
- L. Gary Hart, PhD, is Director of the WWAMI Center for Health Workforce Studies and Professor in the Department of Family Medicine, University of Washington School of Medicine.

# Modeling the Mental Health Workforce in Washington State:

# Using State Licensing Data to Examine Provider Supply in Rural and Urban Areas

Miriam M. Fay, M.P.H.
Eric H. Larson, Ph.D.
Denise M. Lishner, M.S.W.
Larry B. Mauksch, M.Ed.

Laura-Mae Baldwin, M.D., M.P.H.

Wayne J. Katon, M.D.

Edward Walker, M.D.

L. Gary Hart, Ph.D.

#### October 2003

This study was conducted by the University of Washington's WWAMI Center for Health Workforce Studies, and funded by the National Center for Health Workforce Analysis of the Bureau of Health Professions, Health Resources and Services Administration, through grant #6 U79HP00003-04-02. The authors would like to acknowledge Catherine Veninga for producing the article's maps and figures and Lorella Palazzo and David Paschane for help in preparing the database.

### **Abstract**

**Objectives:** To identify mental health shortage areas using existing licensing and survey data.

*Methods:* Department of Health files on credentialed health professionals, a simple licensure renewal survey, the 1990 U.S. Census, and the National Comorbidity Survey were used to calculate supply and requirements for mental health services in urban and rural areas of Washington State in 1998-1999.

**Results:** Notable shortages of mental health providers existed throughout the state, especially in rural areas. Over 80 percent of rural Health Service Areas had at least 10 percent fewer psychiatrists and nonpsychiatrist mental health providers than the state ratio (10.4/100,000 and 306.5/100,000, respectively).

**Conclusions:** States gathering a minimum database at licensure renewal on specialty, location, hours, and visits can demonstrate area-specific mental health care shortages for use in program planning.

# Introduction

Mental health is integral to the overall health of a population. One in five Americans experiences a mental disorder per year. Mental illness is the second leading cause of disability and premature mortality (U.S. Department of Health and Human Services, 1999). The effectiveness of treatments for many mental health disorders has been documented, ranging from psychopharmacologic therapy offered by providers with prescriptive authority, such as psychiatrists and primary care providers, to psychotherapy and counseling provided by practitioners with varied training and background.

An effective mental health system needs an adequate and equitably distributed supply of mental health providers. Ongoing efforts to identify individuals with mental disorders and to create parity in insurance coverage for these disorders (Branstrom & Sturm, 2002; Mechanic, 2002; President's New Freedom Commission on Mental Health, 2003; Sturm & Pacula, 1999; Sturm & Pacula, 2001; U.S. Preventive Services Task Force, 2002) may result in increased diagnoses of mental health disorders and demand for treatment. Ensuring the adequacy of the mental health provider supply requires methods of identifying various provider types, their practice locations, and practice productivity.

Most studies enumerating the mental health workforce have focused on psychiatry (Dial et al., 1998; Eveland et al., 1998; Goodman et al., 1996; Wennberg & Cooper, 1996; West et al., 2001) and have used institution-specific or American Medical Association (AMA)-based data to develop estimates of the number of providers or full-time equivalent (FTE) providers per 100,000 population. For the nonpsychiatric mental health workforce, most estimates have been obtained from professional organizations, which do not represent the entire profession, or from health maintenance organizations, whose benefits differ from those of private insurers (Dial et al., 1998; Ivey et al., 1998; Scheffler & Ivey, 1998). Studies examining the rural-urban distribution of mental health providers have generally done so at the level of the county rather than functional health service areas (Goldsmith et al., 1997; Holzer et al., 1999; Knesper et al., 1984; Merwin et al., 1995). In contrast, this study uses state health professional licensing data to examine the supply of a full range of mental health professionals in ZIP code-based rural and urban medical service areas. It also uses data on mental health service utilization from a population-based survey to project the number of psychiatric visits required so we can identify areas with deficits in these services.

# **Methods**

#### **Data Sources**

**Provider Supply:** To estimate the supply of mental health services in Washington State, we used the 1998-1999 Washington State Department of Health, Health Professions Quality Assurance (HPQA), licensing data and the Washington State Department of Health's 1998-1999 survey of credentialed health care professionals. The HPQA database maintains demographic information on health care professionals linked to the type of professional license they obtained (e.g., MD, osteopathic physician, psychologist). From 1990 to 1998, these professionals received a survey with their license renewal notices, asking for information on their area of specialization (e.g., mental health, administration, public health), whether they were actively practicing, their practice site (e.g., office setting, school), and the number of weeks worked in the past year. Providers were asked for ZIP codes of up to two practice sites, the number of hours worked, and ambulatory visits provided in a typical week in these sites. Using these data sources, we calculated the number of mental health visits provided by mental health professionals in small geographic units of Washington.

**Provider Requirements:** Data from the 1990 U.S. Census and the National Comorbidity Survey (NCS) were used to estimate requirements for psychiatric visits in the same geographic units (Kessler, 2002; Kessler et al., 1994). The NCS examined the prevalence of mental illness and the utilization of mental health services in a nationally representative community population aged 15 to 54. The survey was administered between 1990 and 1992, with a response rate of 82.6 percent (N = 8,098). The NCS contains information on the number of outpatient mental health visits to a variety of mental health and other medical professionals in the year before the survey. We were unable to measure requirements for mental health visits to nonpsychiatric providers because of differences in Washington State licensing data and NCS definitions. We matched sociodemographic information on individuals completing the NCS to similar information from the 1990 U.S. Census to project the number of psychiatric visits needed by ZIP code in Washington State.

#### Identification of Mental Health Providers

We used the type of provider license or registration issued by the Washington State Department of Health, HPQA, the area of specialty from the Department of Health's survey, and the specialty linked from the 1998 AMA Masterfile to identify mental health professionals. Mental health professionals included those licensed as psychologists, mental health counselors (MHs), and marriage and family counselors (MFs), and those registered as counselors (RCs) and hypnotherapists (HPs). Physicians (MDs and DOs) were identified as psychiatrists if they (1) listed psychiatry, hypnosis/counseling, mental health, psychology, or chemical dependency as their primary specialty area on their licensing surveys, or (2) listed an administrative, educational, or public health position as their primary specialty and one of the mental health areas listed above as their secondary specialty. Physicians who did not complete a licensing survey but listed psychiatry as their specialty in the AMA Masterfile were identified as psychiatrists. Certified social workers (CSWs), two types of nurses (LPNs and RNs), physician assistants (PAs), and nurse practitioners (NPs) were considered mental health providers if they met the same criteria as the physicians on their licensing survey. We developed and applied a hierarchy for those licensed as more than one provider type (multiple licensees).

We excluded mental health providers who were (1) under age 18 or 70 years or older in the year of the survey, (2) not in active practice, (3) not practicing in Washington State, (4) working as medical residents or trainees, (5) working only in a military or prison setting, and (6) working only in an inpatient setting.

For the majority of our study analyses, mental health providers were aggregated into two groups—psychiatrists and other mental health providers.

# Determination of Mental Health Supply

Mental health supply was measured by the number of outpatient mental health visits provided by the provider groups in different geographic areas of the state. The provider survey supplied the average weekly number of ambulatory visits they provided in up to two separate work locations, and the number of weeks worked in the previous year. These data were used to calculate the number of mental health visits offered by each mental health provider the prior year.

Data for individual providers were aggregated first to the level of the provider type, then into psychiatrist or other mental health provider groupings. We measured the supply of different provider types (1) across Washington State, (2) in individual Health Service Areas (HSAs), (3) in rural and urban geographic units, and (4) in 13 regions that aggregate rural and urban HSAs based on proximity to psychiatric services within the state.

We used the 124 ZIP code-based generalist HSAs developed with the Washington State Department of Health as our basic geographic unit of analysis. Fifty-two HSAs are considered rural and are based on the normative service areas of the state's rural hospitals and clinics. In some analyses, rural HSAs were collapsed into four groups, depending on whether the size of the largest town in the HSA exceeds 10,000 residents and whether it is adjacent to an urban HSA. We collapsed the 72 urban HSAs into nine large urban cores (Seattle, Bellingham, Everett, Olympia, Tacoma, Vancouver, Spokane, Yakima, and the "Tri-Cities" of Pasco, Richland, and Kennewick). As a regional center for tertiary care and medical education, physician supply and specialty mix in Seattle differs from other urban cores. In some analyses, the Seattle metropolitan core is compared to all other urban cores of the state. In county-based definitions of rurality, such as the metropolitan/nonmetropolitan definition or the Urban Influence Codes (Ricketts et al., 1998), some geographically large counties include both very large cities and isolated rural areas, resulting in misclassification of parts of a county's population. The use of ZIP code-based units avoids these problems and results in more realistic service areas.

Recognizing that rural areas may not have the population to sustain viable psychiatric practices, we identified 13 mental health care regions and compared mental health supply and requirements across them. In this regional scheme, all rural HSAs were linked to the nine urban cores, or four large rural centers with substantial psychiatric resources (Pullman-Clarkston, Wenatchee, Longview-Centralia-Chehalis, Port Angeles). Rural areas were grouped with urban cores or large rural centers based on their proximity to the urban center and our knowledge of the organization of specialty care for rural residents.

Our primary model for supply of mental health visits estimates the actual number of visits provided by the mental health providers in our study. To minimize the effect of outliers, we truncated visits at 200. While 200 visits may seem high, some mental health providers conduct group sessions. If truncation at this level overestimated supply, it was a conservative estimate of mental

health shortage areas. Only 0.2 percent of providers reported more than 200 visits per week.

We used a second model that estimates the supply of visits adjusted for a "reasonable workload" for each provider type. In this model, we calculated each provider's FTE by dividing the number of visits by the median number of visits provided by full-time providers of that type. We identified the number of visits at the eightieth percentile FTE level for each provider type, and limited providers in each type to the number of visits at this level. We considered this the maximum number of visits that could be expected of a full-time provider with a reasonable workload (Reasonable Workload FTE).

### Identification of Psychiatric Care Requirements

We estimated the number of psychiatric visits required by the population aged 15 years and older in each HSA of Washington State using the 1990 U.S. Census data on population size and characteristics, and NCS data on psychiatric service use by population characteristics. The average number of psychiatric visits for the study groups (e.g., different age, household income, and sex groups) was obtained from the NCS data and applied to the population figures for each HSA. This provided an estimate based on national averages of the number of psychiatric visits required in each HSA, representing the "estimated demand" for psychiatric care in Washington's population. We repeated these steps using age and sex groupings only, and applied NCS data for the privately-insured segment of these populations to project the demand for mental health visits if the entire population had private insurance covering outpatient psychiatric visits ("estimated fully insured demand").

# Analysis

We enumerated the providers in each mental health group and calculated the number of providers per 100,000 individuals overall and in rural and urban areas separately. We then calculated two types of FTEs as discussed above—FTEs without outliers and Reasonable Workload FTEs—and their number per 100,000 individuals in Washington's population overall and subdivided into different types of areas. We calculated FTEs for each provider type by dividing the number of visits provided by each mental health provider by the median number of visits for these providers, summing these FTEs for the provider type, then dividing by the population size and scaling to 100,000. A

similar process was used for the Reasonable Workload FTEs but with a truncation at the eightieth percentile FTE level.

We compared requirements for, and supply of, nonpediatric psychiatric visits in individual HSAs, the nine urban cores, and the thirteen state regions. Two scenarios comparing requirements and supply for psychiatric services were created. We first compared the estimated demand for services with the actual supply to determine locations in Washington State with unmet mental health service needs.

## Results

We identified 20,325 mental health providers in Washington State during the 1998-1999 study period. Only 670 of these providers were psychiatrists. Of the remaining 19,655 providers, the majority (11,593) were registered counselors, who are registered to provide mental health services but have not necessarily completed formal, recognized professional mental health training programs. Table 1 presents the number of providers and FTEs per 100,000 for each mental health professional group separately. FTE figures were lower than the number of providers, depending on the proportion that worked part time. On average, the Reasonable Workload FTE figures were about 8 percent lower than the regular FTE figures, with relatively little variation between provider types (not shown).

Dramatic differences can be seen between these figures in rural and urban areas (Tables 2 and 3). Urban areas had three times as many psychiatric providers and FTEs per 100,000 and over one and a half times the nonpsychiatric mental health providers and FTEs per 100,000 than rural areas. Within urban areas, the Seattle metropolitan area had a much larger supply of psychiatrists and nonpsychiatric mental health providers than other metropolitan areas in Washington. Reasonable Workload FTEs followed the same pattern (not shown).

There were differences within rural areas in mental health provider supply as well. Rural HSAs with towns of over 10,000 people had more psychiatrists and nonpsychiatric mental health providers than rural HSAs with smaller towns. Importantly, the supply was much lower in all types of rural areas compared to metropolitan and overall state figures.

Figure 1 illustrates these findings at the HSA level. Thirty-five of the fifty-two rural HSAs had no psychiatrist FTEs, and an additional nine were over 10 percent below the state ratio of 10.4 psychiatrist FTEs per 100,000 people. Five of the nine urban HSA cores were over 10 percent below the state ratio. All rural HSAs had nonpsychiatric mental health providers, but 43 rural HSAs were over 10 percent below the state ratio of 306.5 nonpsychiatrist mental health professional FTEs per 100,000 people. Three of the nine urban HSA cores were over 10 percent below the state ratio. HSAs with fewer psychiatric services also had fewer nonpsychiatric services. Similar results were found for the number of providers per 100,000 and the Reasonable Workload FTEs per 100,000 by HSA (not shown).

When HSAs were aggregated to the 13 state regions to account for referral patterns in the calculation of supply, shortages of mental health care persisted (Figure 2). Ten regions were over 10 percent below the state ratio of 10.4 psychiatrist FTEs per 100,000 people (Figure 2). Seven of these regions were over 10 percent below the state ratio of nonpsychiatric mental health provider FTEs per 100,000 people.

Overall in the state, assuming "estimated demand" for psychiatric services, there was a surfeit of 185,637 psychiatric visits (Table 4). Subanalysis by rural and urban areas paints a different picture, however. The Seattle metropolitan area had a dramatic surfeit of visits, while there was a near balance of visits in other metropolitan cores. Rural areas of all types had large deficits for their population sizes.

When the psychiatric visit requirements estimate was made for a population that has universal private mental health insurance coverage, the estimated number of mental health visits rises. We project a deficit of over 400,000 psychiatric visits in urban areas, and about 300,000 visits in rural areas. With the median psychiatrist in our study providing 36 visits per week and working 46 weeks per year, we estimate that each psychiatrist provides about 1,656 visits per year. Our projected psychiatric visit requirements suggest that Washington would have a deficit of over 400 psychiatrists if universal private mental health insurance coverage were available and used at the same rate as those surveyed in the NCS.

Figure 3 maps the balance between psychiatric visit requirements and supply in the 13 state regions among a population with the level of mental

health insurance coverage at the time of the NCS and demonstrates gaps in psychiatric services in all but the Seattle and Tacoma regions.

# **Discussion**

This study demonstrates that professional licensing data supplemented by a brief survey can be used to delineate the supply of a full range of mental health professionals at a state and geographic service area level. The number of psychiatrists per 100,000 calculated in this study is roughly comparable with published figures for Washington State and the U.S. based on AMA Masterfile data (West et al., 2001). Figures for psychologists are also roughly comparable, although somewhat lower in this study compared to professional society membership information. Our reported rate of clinical social workers is also lower than other published figures using professional society data, since we included only those clinical social workers who indicated mental health as an area of specialization, excluding those who provided social services and case management.

The data from these analyses are useful in identifying areas of relative shortage within Washington State. Most striking is the relative shortage of mental health professionals of all types in rural areas, consistent with findings of several other studies (Bird et al., 2001; Goldsmith et al., 1997; Holzer et al., 1999; Knesper et al., 1984; Merwin et al., 1995; Stuve et al., 1989). Urban areas overall had more than three times the number of psychiatric FTEs than rural areas, with small rural areas having even greater deficits. There were 35 rural HSAs with no practicing psychiatrists. Eighty-five percent of the rural HSAs and 56 percent of the urban HSA cores had at least 10 percent fewer psychiatrists per 100,000 people than the state ratio. This translates into 2,793,494 people who lived in areas of Washington State with compromised access to psychiatric services and 600,470 people living in HSAs without any psychiatric services.

Several authors have suggested the use of more conservative benchmarks against which to measure a region's workforce (Goodman et al., 1996; Schroeder, 1996; Wennberg & Cooper, 1996). If we use the much lower ratio of psychiatrists to population in a hospital referral region with a low rate of physician deployment (Wichita, Kansas: 6.8/100,000), Washington still has 85 percent (44) of its rural and 22 percent (2) of its urban HSA cores with lower ratios than this benchmark (Goodman et al., 1996; Wennberg & Cooper, 1996). Six of the

thirteen state regions also had psychiatrist-to-population ratios that were lower than this more conservative benchmark.

Nonpsychiatric mental health providers were also in relatively short supply in rural Washington. Urban areas had over one and a half times the number of nonpsychiatric FTEs than rural areas. Of the 52 rural HSAs, 83 percent had at least 10 percent fewer providers per 100,000 population than the state ratio. One-third of the urban HSA cores had at least 10 percent fewer providers per 100,000 population than the state ratio. This translates into 2,049,833 people who lived in areas with compromised access to nonpsychiatric mental health services.

This relative shortage of psychiatrists and nonpsychiatric mental health providers signifies a potential lack of specialty services for individuals with mental health disorders, and overload for other medical personnel, such as primary care practitioners, and the less formal mental health support networks, such as clergy and school counselors (Kessler et al., 1994; Regier et al., 1993; Shapiro et al., 1984). Rost et al.'s study of depression treatment in Arkansas demonstrated a decreased frequency of outpatient mental health specialty visits associated with three times the rate of inpatient hospitalizations for both mental health and physical problems in rural compared to urban areas (Rost et al., 1999; Rost et al., 1998). These hospitalizations cost over \$120,000,000 in 1994 dollars each year.

We were surprised by the enormous contribution made by registered counselors in both rural and urban areas. They comprised 60 percent of all nonpsychiatric mental health providers, whether measured by head count or FTE, and supplied 55 percent of the nonpsychiatric mental health visits. Registered counselors have not received masters level mental health training, and have minimal requirements to gain their registration status with the Department of Health, Health Professions Quality Assurance. Further evaluation of the qualifications of this group, the types of mental health services, and the outcomes of the services they provide would be useful.

This study used data from a brief survey at health professional licensure renewal to examine not only the number of practicing mental health providers of different types, but also to estimate the number of practicing FTEs based on the outpatient visits each provider offered. This analysis demonstrated that about 1.14 psychiatrists and about 1.13 nonpsychiatric mental health providers are needed to provide a single FTE for each group respectively. Estimates of the

number of mental health providers required to meet a population's needs must account for part-time practice patterns.

This study is limited in several ways. First, it does not include clergy and school counselors, unless they were registered or licensed through one of the professions captured in this study. This results in an underestimate of the counseling resources available. Second, we were unable to identify travel patterns for mental health care. Rural populations may travel to urban centers to obtain mental health care, especially from psychiatrists or psychologists. This might partially account for the higher urban provider-to-population ratios of these providers. The 13 state regions we created account for some of these travel patterns. These regions were developed based on psychiatric service availability and travel distance between towns rather than actual mental health referral and consultation patterns, however. We did not identify telepsychiatry visits, which can modify travel and consultation patterns (Brown, 1998; Sumner, 2001). Third, this study examined only outpatient mental health services. Fourth, our psychiatric visit requirements figures must be interpreted with some caution, as they were estimates calculated from population statistics and available survey data rather than actual visit counts. These requirements are underestimates of true need for mental health services. Over 50 percent of individuals with a psychiatric disorder are not recognized as having a mental illness (Higgins, 1994), and only about a fifth of NCS respondents with a mental health disorder over the year prior to the survey had treatment for their disorders during that time (Kessler et al., 1994). Rost et al. found that of those in treatment, less than a third were receiving care concordant with published guidelines (Rost et al., 1999; Rost et al., 1998). An increase in diagnosis and treatment of mental health disorders would exacerbate identified shortages in mental health services. Last, this study did not separate pediatric and adult mental health services. Anecdotal information suggests an acute shortage of pediatric mental health services statewide that we did not capture in this analysis due to lack of psychiatric visit data for children.

States that license mental health providers specific to their profession have a wealth of data from which to enumerate the mental health services available to their populations. If all states collected a minimum amount of data on practice specialty, practice locations, and the number of hours worked and outpatient visits conducted in each location, they could demonstrate area-specific shortages in mental health providers. State and federal programs could use these data to identify mental health shortage within states and nationally, and educational programs could work with shortage areas to place providers upon

graduation from their programs. While this study has demonstrated that certain urban areas of our state were well supplied with mental health services, there were substantially fewer mental health providers in rural areas. As insurers are required to cover mental health services at the same level as medical services, and providers are trained to identify currently undiagnosed patients with mental health disorders, rural areas will have an even more acute shortage of mental health providers, and urban areas may begin to experience shortage as well. Being able to illustrate these trends with data such as those used in this study provides a powerful tool to plan and shape the mental health workforce in the U.S.

## References

- Bird, D. C., Dempsey, P., Hartley, D. (2001). Addressing mental health workforce needs in underserved rural areas: accomplishments and challenges. Working Paper #23. Portland, ME: Maine Rural Health Research Center, University of Southern Maine.
- Branstrom, R. B., Sturm, R. (2002). An early case study of the effects of California's mental health parity legislation. *Psychiatric Services*, 53(10), 1215-1216.
- Brown, F. W. (1998). Rural telepsychiatry. Psychiatric Services, 49(7), 963-964.
- Dial, T. H., Bergsten, C., Haviland, M. G., Pincus, H. A. (1998). Psychiatrist and nonphysician mental health provider staffing levels in health maintenance organizations. *American Journal of Psychiatry*, 155(3), 405-408.
- Eveland, A. P., Dever, G. E., Schafer, E., Sprinkel, C., Davis, S., Rumpf, M. (1998). Analysis of health service areas: another piece of the psychiatric workforce puzzle. *Psychiatric Services*, 49(7), 956-960.
- Goldsmith, H. F., Wagenfeld, M. O., Manderscheid, R. W., Stiles, D. (1997). Specialty mental health services in metropolitan and nonmetropolitan areas: 1983 and 1990. *Administration and Policy in Mental Health*, 24(6), 475-488.
- Goodman, D. C., Fisher, E. S., Bubolz, T. A., Mohr, J. E., Poage, J. F., Wennberg, J. E. (1996). Benchmarking the US physician workforce. An alternative to needs-based or demand-based planning. *JAMA*, 276(22), 1811-1817.
- Higgins, E. S. (1994). A review of unrecognized mental illness in primary care. Prevalence, natural history, and efforts to change the course. *Archives of Family Medicine*, 3(10), 908-917.
- Holzer, C. E., Goldsmith, H. F., Ciarlo, J. A. (1999). Effects of rural-urban county type on the availability of health and mental health care providers. In R. W. Manderscheid & M. J. Henderson (Eds.), *Mental health, United States*, 1998. Collingdale, PA: Diane Publishing.
- Ivey, S. L., Scheffler, R., Zazzali, J. L. (1998). Supply dynamics of the mental health workforce: implications for health policy. *Milbank Quarterly*, 76(1), 25-58.

- Kessler, R. C. (2002). *National Comorbidity Survey, 1990-1992*. Conducted by University of Michigan, Survey Research Center. 2nd ICPSR ed. Ann Arbor, MI: Inter-University Consortium for Political and Social Research.
- Kessler, R. C., McGonagle, K. A., Zhao, S., Nelson, C. B., Hughes, M., Eshleman, S., Wittchen, H. U., Kendler, K. S. (1994). Lifetime and 12-month prevalence of DSM-III-R psychiatric disorders in the United States. Results from the National Comorbidity Survey. Archives of General Psychiatry, 51(1), 8-19.
- Knesper, D. J., Wheeler, J. R., Pagnucco, D. J. (1984). Mental health services providers' distribution across counties in the United States. *American Psychologist*, 39(12), 1424-1434.
- Mechanic, D. (2002). Removing barriers to care among persons with psychiatric symptoms. *Health Affairs (Project Hope)*, 21(3), 137-147.
- Merwin, E. I., Goldsmith, H. F., Manderscheid, R. W. (1995). Human resource issues in rural mental health services. *Community Mental Health Journal*, 31(6), 525-537.
- Peterson, B. D., West, J., Tanielian, T. L., Pincus, H. A., Kohout, J., Pion, G. M., Wicherski, M. M., Vandivort-Warren, R. E., Palmiter, M. L., Merwin, E. I., Fox, J. C., Clawson, T. W., Smith, S. C., Stockton, R., Gibson, A., Ambrose, J. P., Blankertz, L., Sullivan, L. D., Dwyer, K. P., Fleischer, M. S., Goldsmith, H. F., Witkin, M. J., Atay, J. E., Manderscheid, R. W. (1999). Mental health practitioners and trainees. In R. W. Manderscheid & M. J. Henderson (Eds.), *Mental health, United States, 1998*. Collingdale, PA: Diane Publishing.
- President's New Freedom Commission on Mental Health (2003). Achieving the promise: transforming mental health care in America. Retrieved August 7, 2003, from http://www.mentalhealthcommission.gov/reports/Finalreport/FullReport.htm.
- Regier, D. A., Narrow, W. E., Rae, D. S., Manderscheid, R. W., Locke, B. Z., Goodwin, F. K. (1993). The de facto US mental and addictive disorders service system. Epidemiologic catchment area prospective 1-year prevalence rates of disorders and services. *Archives of General Psychiatry*, 50(2), 85-94.
- Ricketts, T. C., Johnson-Webb, K. D., Taylor, P. (1998). *Definitions of rural: A handbook for health policy makers and researchers*. Rockville, MD: Federal Office of Rural Health Policy, Health Resources and Services Administration, U.S. D.H.H.S.

- Rost, K., Fortney, J., Zhang, M., Smith, J., Smith, G. R., Jr. (1999). Treatment of depression in rural Arkansas: policy implications for improving care. *Journal of Rural Health*, 15(3), 308-315.
- Rost, K., Zhang, M., Fortney, J., Smith, J., Smith, G. R., Jr. (1998). Rural-urban differences in depression treatment and suicidality. *Medical Care*, 36(7), 1098-1107.
- Scheffler, R., Ivey, S. L. (1998). Mental health staffing in managed care organizations: a case study. *Psychiatric Services*, 49(10), 1303-1308.
- Schroeder, S. A. (1996). How can we tell whether there are too many or too few physicians? The case for benchmarking. *JAMA*, 276(22), 1841-1843.
- Shapiro, S., Skinner, E. A., Kessler, L. G., Von Korff, M., German, P. S., Tischler, G. L., Leaf, P. J., Benham, L., Cottler, L., Regier, D. A. (1984). Utilization of health and mental health services. Three Epidemiologic Catchment Area sites. *Archives of General Psychiatry*, 41(10), 971-978.
- Sturm, R., Pacula, R. L. (1999). State mental health parity laws: cause or consequence of differences in use? *Health Affairs (Project Hope)*, 18(5), 182-192.
- Sturm, R., Pacula, R. L. (2001). Private insurance: what has parity brought? *Behavioral Healthcare Tomorrow*, 10(2), SR26-SR28.
- Stuve, P., Beeson, P. G., Hartig, P. (1989). Trends in the rural community mental health work force: a case study. *Hospital and Community Psychiatry*, 40(9), 932-936.
- Sumner, C. R. (2001). Telepsychiatry: challenges in rural aging. *Journal of Rural Health*, 17(4), 370-373.
- U.S. Department of Health and Human Services (1999). *Mental health: a report of the Surgeon General—executive summary*. Rockville, MD: U.S. Department of Health and Human Services, Substance Abuse and Mental Health Services Administration, Center for Mental Health Services, National Institutes of Health, National Institute of Mental Health.
- U.S. Preventive Services Task Force (2002). Screening for depression: recommendations and rationale. *Annals of Internal Medicine*, 136(10), 760-764.
- Wennberg, J. E., Cooper, M. M. (1996). *The Dartmouth atlas of health care in the United States*. Chicago, IL: American Hospital Publishing, Inc.

West, J., Kohout, J., Pion, G. M., Wicherski, M. M., Vandivort-Warren, R. E., Palmiter, M. L., Merwin, E. I., Lyon, D., Fox, J. C., Clawson, T. W., Smith, S. C., Stockton, R., Nitza, A. G., Ambrose, J. P., Blankertz, L., Thomas, A., Sullivan, L. D., Dwyer, K. P., Fleisher, M. S., Goldsmith, H. F., Henderson, M. J., Atay, J. E., Manderscheid, R. W. (2001). Mental health practitioners and trainees. In R. W. Manderscheid & M. J. Henderson (Eds.), *Mental health, United States, 2000*. DHHS Pub. No. (SMA) 01-3537. Washington, DC: Superintendent of Documents, U.S. Government Printing Office.

**Table 1:** Supply of Washington State Mental Health Professionals by Profession Type, 1998-1999

					# Providers Per 100,000 in Literature*	$^{ m Per}$ $100,000$
Provider Type	Number of Providers	Providers Per 100,000 Population	Number of FTEs	FTEs Per 100,000 Population	Washington State	U.S.
Psychiatrists	029	11.8	587	10.4	12.4	14.2
m NPs/PAs	220	3.9	199	3.5		
$\operatorname{Psychologists}$	1,244	21.9	1,027	18.1	24.3	28.4
LPNs	459	8.1	427	7.5	6.1	2.6
m RNs	1,304	23.0	1,135	20.0		
CSWs	1,315	23.2	952	16.8	28.0	36.2
MFs/MHs	2,691	47.4	2,544	44.8	57.0	52.9
m RCs	11,593	204.3	10,444	184.1		
HPs	163	2.9	74	1.3		
Multiple licensees	999	11.7	591	10.4		
Total	20,325	358.2	17,980	316.9		

\* Peterson et al., 1999; West et al., 2001.

**Table 2:** Supply of Washington State Mental Health Professionals

 (FTEs per 100,000) by Geographic Location, 1998-1999

	Urban	an		Rural	ral	
Mental Health Profession	Seattle Metro	Other Metro	> 10K, Adjacent	> 10K, Nonadjacent	<10K, Adjacent	< 10K, Nonadjacent
	FTE/100,000 (N*)	FTE/100,000 (N*)	FTE/100,000 (N*)	FTE/100,000 (N*)	FTE/100,000 (N*)	FTE/100,000 (N*)
Psychiatrists	17.9 (378)	8.3(234)	4.3 (24)	5.9 (18)	2.0 (8)	3.3 (8)
NP/PAs	5.4(113)	3.2(82)	1.7 (9)	2.7(10)	0.0 (0)	1.3 (6)
${ m Psychologists}$	28.0(636)	16.9(494)	8.5 (48)	11.6 (43)	3.8 (12)	2.7 (11)
LPNs	3.6 (60)	13.2 (356)	4.6 (26)	0.9(4)	2.8 (11)	0.4(2)
Registered nurses	23.6(501)	23.9(670)	12.6(69)	7.1 (27)	6.2(21)	3.7(16)
CSWs	26.1(684)	14.1 (468)	9.8 (66)	10.8 (38)	6.3(27)	8.6 (32)
m MH/MFs	59.7(1,179)	43.7(1,121)	29.6(153)	32.2 (93)	15.8(58)	27.8 (88)
m RCs	219.8(4,558)	182.5 (4,897)	$143.3\ (785)$	$163.1\ (535)$	119.5 (397)	124.4 (421)
HPs	1.8 (66)	1.4(62)	1.3 (17)	1.5(6)	0.6 (5)	1.0 (7)
Multiple licensees	13.2(286)	10.3(268)	8.3(51)	8.7 (32)	2.8 (7)	6.8(22)

\* N refers to the number of individuals from whom the FTE count was derived.

**Table 3:** Supply of Washington State Mental Health Professionals by Geographic Location, 1998-1999

Geographic Location	Number of Providers	Providers Per 100,000 Population	Number of FTEs	FTEs Per 100,000 Population
Urban:				
Psychiatrists	612	14.2	533.8	12.4
Other mental health providers (MH)	16,498	382.5	14,643.9	339.5
Seattle Metropolitan:				
Psychiatrists	378	20.6	328.6	17.9
Other MH	8,082	440.4	6,995.2	381.2
Other Metropolitan Areas:				
Psychiatrists	234	9.4	205.2	8.3
Other MH	8,416	339.6	7,648.7	308.7
Rural:				
Psychiatrists	58	4.3	53.7	3.9
Other MH	3,152	231.6	2,747.6	201.8
> 10K, Adjacent:				
Psychiatrists	24	5.0	20.6	4.3
Other MH	1,224	252.7	1,064.0	219.7
> 10K, Nonadjacent:				
Psychiatrists	18	0.9	17.8	5.9
Other MH	788	262.5	716.4	238.6
< 10K, Adjacent:				
Psychiatrists	∞	2.8	5.6	2.0
Other MH	538	186.9	453.9	157.7
< 10K, Nonadjacent:				
Psychiatrists	œ	2.8	9.7	3.3
Other MH	605	208.4	513.3	176.8

 Table 4: Gaps in Nonpediatric Psychiatric Visits in Washington State, 1998-1999

	Estimated Demand - Supply	Washington State Population
Statewide	185,637	5,674,277
Urban: Overall Seattle metropolitan area Other metropolitan area	329,639 349,270 -19,631	4,312,990 1,835,094 2,476,439
Rural: Overall > 10K, adjacent > 10K, nonadjacent < 10K, adjacent < 10K, adjacent	-144,002 -39,309 -22,640 -40,249 -41,804	1,362,744 484,304 300,247 287,811

Figure 1. Distribution of Washington State Mental Health Professionals by Health Service Area, 1998-1999

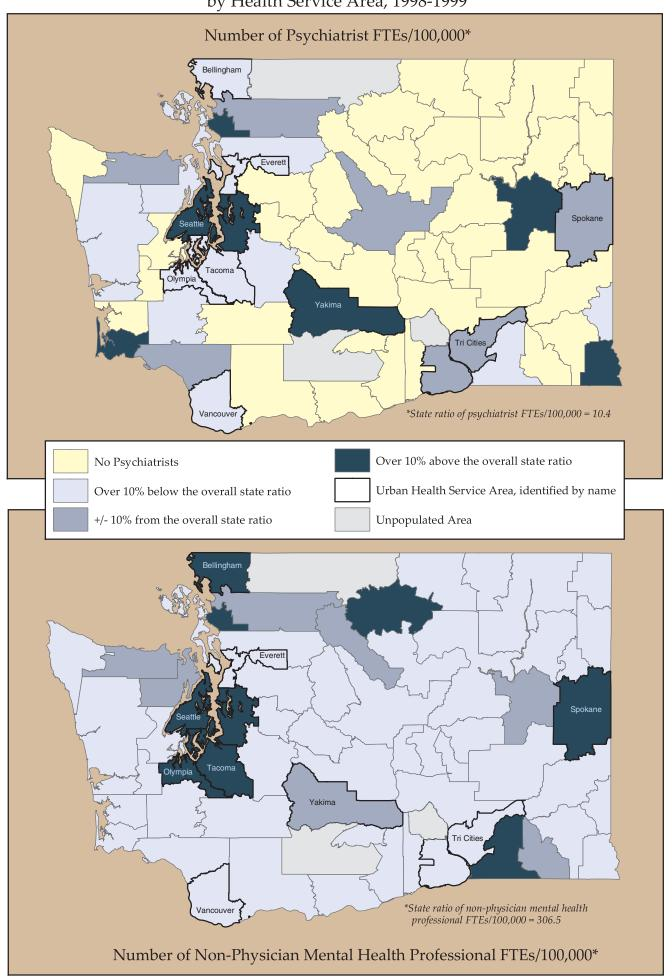


Figure 2. Distribution of Washington State Mental Health Professionals by Mental Health Region, 1998-1999

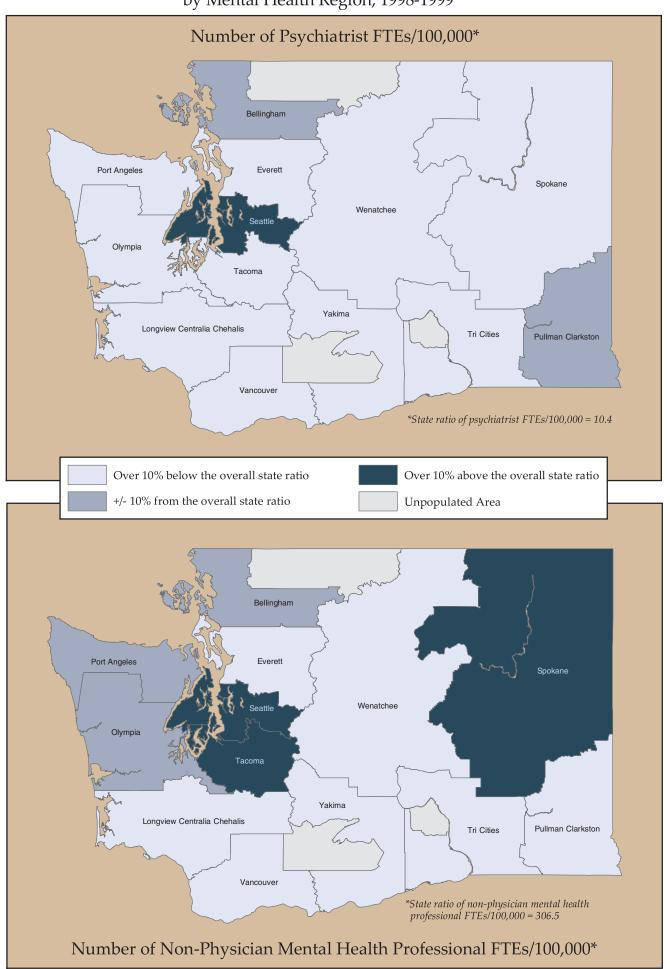
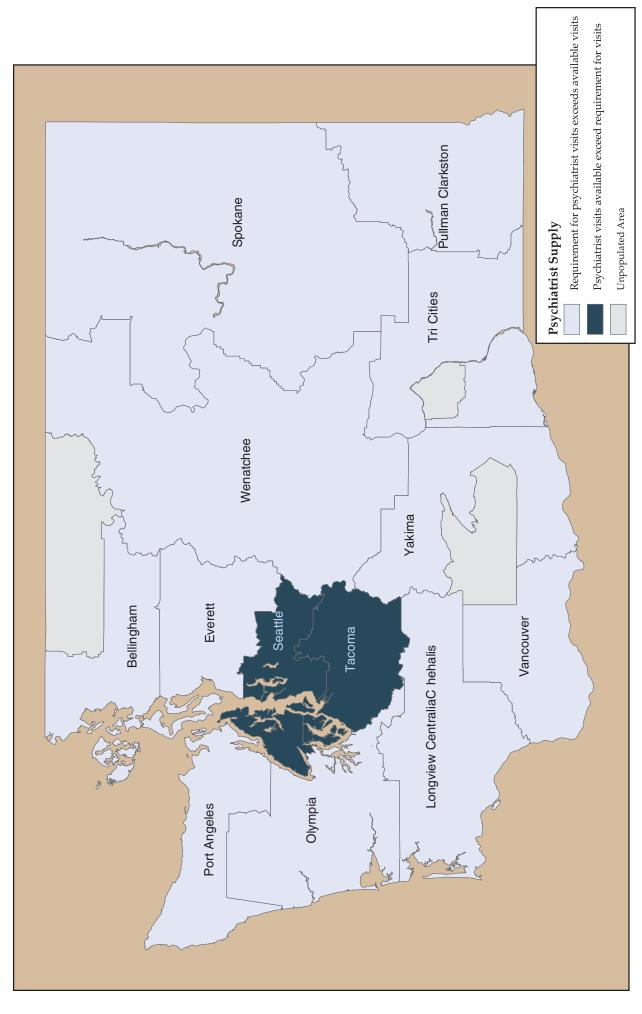


Figure 3. Balance Between Psychiatrist Visit Requirements and Supply in Washington State's Mental Health Regions



# Previous WWAMI Center for Health Workforce Studies and Rural Health Research Center Working Papers

The WWAMI Rural Health Research Center was established in 1988. The WWAMI Center for Health Workforce Studies was established in 1998.

- 1. Hart, L. Gary; Rosenblatt, Roger A.; and Amundson, Bruce A. Is There a Role for the Small Rural Hospital? January 1989.
- 2. Hart, L. Gary; Rosenblatt, Roger A.; and Amundson, Bruce A. Rural Hospital Utilization: Who Stays and Who Goes? March 1989.
- 3. Amundson, Bruce A. and Hughes, Robert D. Are Dollars Really the Issue for the Survival of Rural Health Services? June 1989.
- 4. Nesbitt, Thomas S.; Rosenblatt, Roger A.; Connell, Frederick A.; and Hart, L. Gary. Access to Obstetrical Care in Rural Areas: Effect on Birth Outcomes. July 1989.
- 5. Schleuning, Dianne; Rice, George; and Rosenblatt, Roger A. Addressing Barriers to Rural Perinatal Care: A Case Study of the Access to Maternity Care Committee in Washington State. October 1989.
- 6. Rosenblatt, Roger A.; Whelan, Amanda; and Hart, L. Gary. Rural Obstetrical Access in Washington State: Have We Attained Equilibrium? January 1990.
- 7. Rosenblatt, Roger A; Weitkamp, Gretchen; Lloyd, Michael; Schafer, Bruce; Winterscheid, Loren C.; Vaughn, J. Daniel; and Hart, L. Gary. Are Rural Family Physicians Less Likely to Stop Practicing Obstetrics Than Their Urban Counterparts: The Impact of Malpractice Claims. April 1990.
- 8. Rosenblatt, Roger A.; Whelan, Amanda; Hart, L. Gary, Long, Constance; Baldwin, Laura-Mae; and Bovbjerg, Randall R. Tort Reform and the Obstetric Access Crisis: The Case of the WAMI States. June 1990.
- 9. Hart, L. Gary; Pirani, Michael; and Rosenblatt, Roger A. Causes and Consequences of Rural Small Hospital Closures from the Perspectives of Mayors. September 1990.
- 10. Welch, H. Gilbert; Larson, Eric H.; Hart, L. Gary; and Rosenblatt, Roger A. Readmission Following Surgery in Washington State Rural Hospitals. January 1991.
- 11. Amundson, Bruce A.; Hagopian, Amy; and Robertson, Deborah G. Implementing a Community-Based Approach to Strengthening Rural Health Services: The Community Health Services Development Model. February 1991.
- 12. Hoare, Geoffrey; Katz, Aaron; Porter, Alice; Dannenbaum, Alex; and Baldwin, Harry. Rural Health Care Linkages in the Northwest. April 1991.
- 13. Whitcomb, Michael E.; Cullen, Thomas J.; Hart, L. Gary; Lishner, Denise M.; and Rosenblatt, Roger A. Impact of Federal Funding for Primary Care Medical Education on Medical Student Specialty Choices and Practice Locations (1976-1985). April 1991.
- 14. Larson, Eric H.; Hart, L. Gary; and Rosenblatt, Roger A. Is Rural Residence Associated with Poor Birth Outcome? June 1991.
- 15. Williamson, Harold A.; Rosenblatt, Roger A.; Hart, L. Gary. Physician Staffing of Small Rural Hospital Emergency Departments: Rapid Change and Escalating Cost. September 1991.
- 16. Hart, L. Gary; Pirani, Michael J.; Rosenblatt, Roger A. Rural Hospital Closure and Local Physician Supply: A National Study. December 1991.
- 17. Larson, Eric H.; Hart, L. Gary; Hummel, Jeffrey. Rural Physician Assistants: Results from a Survey of Graduates of MEDEX Northwest. May 1992.
- 18. Hart, L. Gary; Robertson, Deborah G.; Lishner, Denise M; Rosenblatt, Roger A. Part 1: CEO Turnover in Rural WAMI Hospitals. Part 2: Rural Versus Urban CEOs: A Brief Report on Education and Career Location Patterns. August 1992.
- 19. Williamson, Harold; Hart, L. Gary; Pirani, Michael J.; Rosenblatt, Roger A. Rural Hospital Surgical Volume: Cutting Edge Service or Operating on the Margin? January 1993.
- 20. Rosenblatt, Roger A.; Saunders, Greg; Tressler, Carolyn; Larson, Eric H.; Nesbitt, Thomas S.; Hart, L. Gary. Do Rural Hospitals Have Less Obstetric Technology than their Urban Counterparts? A Statewide Study. March 1993.
- 21. Williamson, Harold A.; Hart, L. Gary; Pirani, Michael J.; Rosenblatt, Roger A. Market Shares for Rural Inpatient Surgical Services: Where Does the Buck Stop? April 1993.
- 22. Geyman, John P.; Hart, L. Gary. Primary Care at a Crossroads: Progress, Problems and Policy Options. May 1993.

- 23. Nesbitt, Thomas S.; Larson, Eric H.; Rosenblatt, Roger A.; Hart, L. Gary. Local Access to Obstetric Care in Rural Areas: Effect on Prenatal Care, Birth Outcomes, and Costs. August 1993.
- 24. Grossman, David; Hart, L. Gary; Rivara, Frederick P.; Rosenblatt, Roger A.; Maier, Ronald V. From Roadside to Bedside: The Regionalization of Motor Vehicle Trauma Care in a Remote Rural County. October 1993.
- 25. Baldwin, Laura-Mae; Hart, L. Gary; West, Peter A.; Norris, Tom E.; Gore, Edmond. Two Decades of Experience in the University of Washington Family Medicine Residency Network: Practice Differences Between Graduates in Rural and Urban Locations. November 1993.
- 26. Statewide Office of Rural Health and Washington Rural Health Association. Implementing Health Care Reform: Setting a Course for Rural Washington. Summary of a Workshop, November 9-10, 1993, Seattle, Washington. January 1994.
- 27. Williamson, Harold A.; West, Peter A.; Hagopian, Amy. Scope of Rural Medical Services: A Workbook for Hospital Trustees. March 1994.
- 28. Cullen, Thomas J.; Hart, L. Gary; Whitcomb, Michael E.; Lishner, Denise M.; Rosenblatt, Roger A. The National Health Service Corps: Rural Physician Service and Retention. September 1994.
- 29. Neighbor, William E.; Baldwin, Laura-Mae; West, Peter A.; Bezy, Judith M.; Hart, L. Gary. Experience of Rural Hospitals with the National Practitioner Data Bank. October 1994.
- 30. Rosenblatt, Roger A.; Mattis, Rick; Hart, L. Gary. Access to Legal Abortions in Rural America: A Study of Rural Physicians in Idaho. November 1994.
- 31. West, Peter A.; Norris, Thomas E.; Gore, Edmond J.; Baldwin, Laura-Mae; Hart, L. Gary. The Geographic and Temporal Patterns of Residency-Trained Family Physicians: University of Washington Family Practice Residency Network. February 1995.
- 32. Hart, L. Gary; Dobie, Sharon A.; Baldwin, Laura-Mae; Pirani, Michael J.; Fordyce, Meredith; Rosenblatt, Roger A. Rural and Urban Differences in Physician Resource Use for Low-Risk Obstetrics. March 1995.
- 33. Rosenblatt, Roger A.; Saunders, Greg; Shreffler, Jean; Pirani, Michael J.; Larson, Eric H.; Hart, L. Gary. Beyond Retention: National Health Service Corps Participation and Subsequent Practice Locations of a Cohort of Rural Family Physicians. April 1995.
- 34. Dobie, Sharon; Hart, L. Gary; Fordyce, Meredith; Andrilla, Holly; Rosenblatt, Roger A. Content of Obstetric Care for Rural, Medicaid, and Minority Women. June 1995.
- 35. Melzer, Sanford M.; Grossman, David C.; Hart, L. Gary; Rosenblatt, Roger A. Hospital Services for Rural Children in Washington State: Where Do They Go for Care and Who Takes Care of Them? October 1995.
- 36. Larson, Eric H.; Hart, L. Gary; Rosenblatt, Roger A. Is Rural Residence a Risk Factor for Poor Birth Outcome? A National Study. December 1995.
- 37. Norris, Thomas E.; Reese, Jennifer W.; Rosenblatt, Roger A. Are Rural Family Physicians Comfortable Performing Cesarean Sections? March 1996.
- 38. Lishner, Denise M.; Richardson, Mary; Levine, Phyllis, Patrick Donald. Access to Primary Health Care Among Persons with Disabilities in Rural Areas: A Summary of the Literature. April 1996.
- 39. Dunbar, Peter J.; Mayer, Jonathan D.; Fordyce, Meredith A.; Lishner, Denise M.; Hagopian, Amy; Spanton, Ken; Hart, L. Gary. A Profile of Anesthesia Provision in Rural Washington and Montana. May 1996.
- 40. Perrin, Edward B.; Hart, L. Gary;, Goldberg, Bruce; Grossman, David; Skillman, Susan M.; Paul, Britt. Patient Outcomes and Medical Effectiveness Research in Rural Areas for Racial/Ethnic Populations: Issues and Recommendations. July 1996.
- 41. Perrin, Edward B.; Hart, L. Gary; Skillman, Susan M.; Paul, Britt; Hanken, Mary Alice; Hummel, Jeffrey. Health Information Systems and Their Role in Rural Health Services: Issues and Policy Recommendations. August 1996.
- 42. Saver, Barry; Casey, Susan; House, Peter; Lishner, Denise; Hart, Gary. Antitrust and Action Immunity in Rural Washington State. Part I: User's Guide to Antitrust and Rural Health Care Environments. Part II: Antitrust Issues in Rural Washington State. January 1997.
- 43. Dyck, Sarah; Hagopian, Amy; House, Peter J.; Hart, L. Gary. Northwest Rural Hospital Governing Boards. November 1997.
- 44. Doescher, Mark P.; Ellsbury, Kathleen E.; Hart, L. Gary. The Distribution of Rural Female Generalist Physicians in the United States. February 1998.
- 45. Wright, George E.; Andrilla, C. Holly A. How Many Physicians Can a Rural Community Support? A Practice Income Potential Model for Washington State. April 2001.

- 46. Saver, Barry G.; Bowman, Robert; Crittenden, Robert A.; Maudlin, Robert K.; Hart, L. Gary. Barriers to Residency Training of Physicians in Rural Areas. April 1998.
- 47. Larson, Eric H.; Hart, L. Gary; Goodwin, Mary-Katherine; Geller, Jack; Andrilla, Catherine. Dimensions of Retention: A National Study of the Locational Histories of Physician Assistants. April 1998.
- 48. Baldwin, Laura-Mae; Rosenblatt, Roger A.; Schneeweiss, Ronald; Lishner, Denise M.; Hart, L. Gary. Rural and Urban Physicians: Does the Content of their Practices Differ? May 1998.
- 49. Geyman, John P.; Hart, L. Gary; Norris, Thomas E.; Coombs, John B.; Lishner, Denise M. Physician Education and Rural Location: A Critical Review. February 1999.
- 50. Hart, L. Gary; Morrill, Richard; Cromartie, John. A Guide to the Use of Rural and Urban Commuting Areas (RUCAs) in Health Care Analyses. (forthcoming)
- 51. Hart, L. Gary; Rosenblatt, Roger A.; Lishner, Denise M.; Friedman, Harvey; Baldwin, Laura-Mae. Where Do Elderly Rural Residents Obtain their Physician Care? A Study of Medicare Patients in Washington State. (forthcoming)
- 52. Ellsbury, Kathleen E.; Doescher, Mark P.; Hart, L. Gary. The Production of Rural Female Generalists by U.S. Medical Schools. January 1999.
- 53. Lishner, Denise M.; Rosenblatt, Roger A.; Baldwin, Laura-Mae; Hart, L. Gary. Emergency Department Use by the Rural Elderly. November 1998.
- 54. Baldwin, Laura-Mae; Grossman, David C.; Casey, Susan; Hollow, Walter; Sugarman, Jonathan R.; Freeman, William L.; Hart, L. Gary. Perinatal and Infant Health Among Rural and Urban American Indians/Alaska Natives. June 1999.
- 55. Larson, Eric H.; Hart, L. Gary; Muus, Kyle; Geller, Jack. Content of Physician Assistant Practice: Results from a National Survey. May 1999.
- 56. Richardson, Mary; Casey, Susan; Rosenblatt, Roger A. Local Health Districts and the Public Health Workforce: A Case Study of Wyoming and Idaho. November 1999.
- 57. Larson, Eric H.; Hart, L. Gary; Ballweg, Ruth. National Estimates of Physician Assistant Productivity. January 2000.
- 58. Hart, L. Gary; Norris, Thomas E.; Lishner, Denise M. Attitudes of Family Physicians in Washington State Toward Physician-Assisted Suicide. February 2002.
- 59. Rosenblatt, Roger A.; Baldwin, Laura-Mae; Chan, Leighton; Fordyce, Meredith A.; Hirsch, Irl B.; Palmer, Jerry P.; Wright, George E.; Hart, L. Gary. The Quality of Care Received by Diabetic Patients in Washington State: A Rural-Urban Comparison. March 2000.
- 60. Wright, George E.; Paschane, David M.; Baldwin, Laura-Mae; Domoto, Peter; Cantrell, Diana; Hart, L. Gary. Distribution of the Dental Workforce in Washington State: Patterns and Consequences. March 2001.
- 61. Rosenblatt, Roger A.; Casey, Susan; Richardson, Mary. Rural-Urban Differences in the Public Health Workforce: Findings from Local Health Departments in Three Rural Western States. January 2001.
- 62. Ellsbury, Kathleen E.; Baldwin, Laura-Mae; Johnson, Karin; Runyan, Sue; Hart, L. Gary. Gender-Related Factors in the Recruitment of Generalist Physicians to the Rural Northwest. February 2001.
- 63. Norris, Thomas E.; Hart, L. Gary; Larson, Eric H.; Tarczy-Hornoch, Peter; Masuda, David; Fuller, Sherrilynne; House, Peter J.; Dyck, Sarah M. Low-Bandwidth, Low-Cost Telemedicine Consultations Between Rural Family Physicians and Academic Medical Center Specialists: A Multifaceted Satisfaction Study. February 2001.
- 64. Larson, Eric H.; Palazzo, Lorella; Berkowitz, Bobbie; Pirani, Michael J.; Hart, L. Gary. The Contribution of Nurse Practitioners and Physician Assistants to Generalist Care in Underserved Areas of Washington State. June 2001.
- 65. Rosenblatt, Roger A.; Rosenblatt, Fernne Schnitzer. The Role and Function of Small Isolated Public Health Departments: A Case Study in Three Western States. June 2001.
- 66. Thompson, Matthew J.; Skillman, Susan M.; Johnson, Karin; Schneeweiss, Ronald; Ellsbury, Kathleen; Hart, L. Gary. Assessing Physicians' Continuing Medical Education Needs in the U.S.-Associated Pacific Jurisdictions. September 2001.
- 67. Hart, L. Gary. The Evaluation Questionnaires of Office for the Advancement of Telehealth Grantees. September 2001.
- 68. Skillman, Susan M.; Hutson, Troy; Andrilla, C. Holly A.; Berkowitz, Bobbie; Hart, L. Gary. How Are Washington State Hospitals Affected by the Nursing Shortage? Results of a 2001 Survey. May 2002.

- 69. Rosenblatt, Roger A.; Schneeweiss, Ronald; Hart, L. Gary; Casey, Susan; Andrilla, C. Holly A.; Chen, Frederick M. Family Medicine Residency Training in Rural Areas: How Much Is Taking Place, and Is It Enough to Prepare a Future Generation of Rural Family Physicians? March 2002.
- 70. Palazzo, Lorella; Hart, L. Gary; Skillman, Susan M. The Impact of the Changing Scope of Practice of Physician Assistants, Nurse Practitioners, and Certified Nurse-Midwives on the Supply of Practitioners and Access to Care: Oregon Case Study. March 2002.
- 71. House, Peter J. The Direct-Care Paraprofessional Workforce Providing Long-Term Care Services in the United States: Wyoming Case Study. March 2002.
- 72. Baldwin, Laura-Mae; Beaver, Shelli K.; Hart, L. Gary; MacLehose, Richard F; Every, Nathan; Chan, Leighton. Quality of Care for Acute Myocardial Infarction in Rural and Urban U.S. Hospitals. June 2002.
- 73. Patterson, Davis G.; Skillman, Susan M. Health Professions Education in Washington State: 1996-2000 Program Completion Statistics. October 2002.
- 74. Chan, Leighton; Hart, Gary; Ricketts, Thomas C., III; Beaver, Shelli K. An Analysis of Medicare's Incentive Payment Program for Physicians in Health Professional Shortage Areas. August 2003.
- 75. Women's Reproductive Health Care in Rural Washington: Who Provides Care and What Is their Scope of Practice? October 2001.
- 76. Johnson, Karin E.; Kaltenbach, Emily; Hoogstra, Kenneth; Thompson, Matthew J.; Hagopian, Amy; Hart, L. Gary. How International Medical Graduates Enter U.S. Graduate Medical Education or Employment. August 2003.
- 77. Thompson, Matthew J.; Lynge, D.; Larson, Eric H.; Tachawachira, Pantipa. Characterizing the General Surgery Workforce in Rural America. (forthcoming)
- 78. Baldwin, Laura-Mae; Hollow, Walter B.; Casey, Susan; Hart, L. Gary; Larson, Eric H.; Moore, Kelly; Lewis, Ervin; Grossman, David C. Access to Specialty Health Care for Rural American Indians in Two States. January 2004. (forthcoming)
- 79. Skillman, Susan M.; Hutson, Troy; Andrilla, C. Holly A. Washington State Hospitals: Results of 2002 Workforce Survey. August 2003.